#### **Product Models and Versions Covered in This Document**

Models	Versions	Description
532/533	В	Delivery Systems

A-dec Headquarters 2601 Crestview Drive Newberg, OR 97132 USA Tel: 1.800.547.1883 Within USA/Canada Tel: 1.503.538.7478 Outside USA/Canada Fax: 1.503.538.0276 www.a-dec.com

A-dec Inc. makes no warranty of any kind with regard to the content in this document including, but not limited to, the implied warranties of merchantability and fitness for a particular purpose.



Copyright 2020 A-dec Inc. All rights reserved.

### Version 2 Style Control Block Cartridges/Water Flow Adjustment -Not Compatible with Version 1 Style

		Adjustment Cartridge 38.1936.01
Water Cartridge 38.1934.01	Dry Cartridge 38.1958.01	
		Adjustment Cartridge 38.1973.01

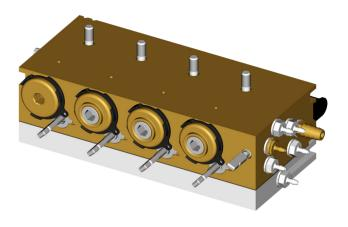
Version 1 Style Control Block Cartridges/Water Flow Adjustment -Not Compatible with Version 2 Style

aidec




# **Installation Guide**


## Control Block Cartridges on A-dec 532/533 Delivery Systems



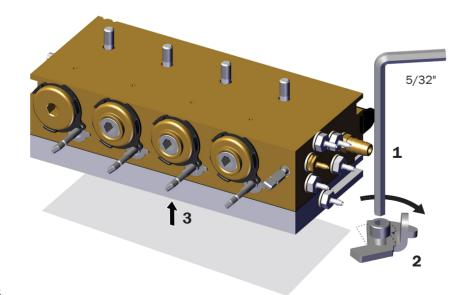
1. Purge water from the system.



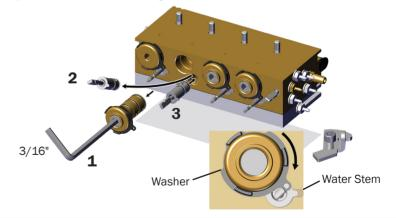
### 2. Turn off the power to the system.



3. Remove the control block.



4. Replace the desired cartridge or stem.



**NOTE** You must turn the retaining washer fully clockwise to secure the water cartridge and retain the stem.

5